



	®
CaterWa	re
Cutcivva	

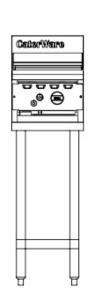
CW-HP30

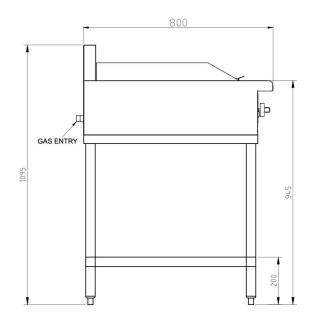
_____ Item #:____ Project #:____

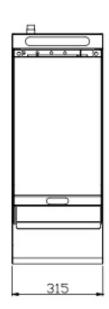
Standard Features:

- * AISI 304 Grade Stainless Steel
- * Heavy duty stainless stand plus undershelf included as standard
- * Flame failure protection and pilot
- * Piezo ignition to pilot
- * Gas control valve for easy setting of flame
- * Heavy duty mild steel grill plate (20mm thick)
- * 1 x 21Mj Tube Burner per 300mm section
- * Easily serviceable components
- * Removable drip tray for easy cleaning

Options: LPG or Natural Gas







				Gas Consumption (Mj/h)	
Width (mm)	Depth (mm)	Height (mm)	Net Weight (kg)	Natural Gas	LPG
315	800	1095	80	21	21
	ed by an authorised te	echnician in		Supply Pre	ssure (kPa)
Unit Must be installed accordance with AS Gas regulator includ	5601	echnician in	Gas (BSP)	Supply Pre	ssure (kPa) LPG

